
How to Avoid Common Errors in English: A Comprehensive Guide to Writing Error-Free Prose

Error-free English writing is a mark of professionalism, clarity, and credibility. Whether you're a student, a professional, or simply someone who wants to communicate effectively, avoiding common errors in English is essential.

Common Errors in English

Here are some of the most common errors that native and non-native speakers make in English writing:



When Bad Grammar Happens to Good People: How to Avoid Common Errors in English by Ann Batko

4.4 out of 5

Language : English

File size : 742 KB

Text-to-Speech : Enabled

Enhanced typesetting: Enabled

Print length : 256 pages

Lending : Enabled

Screen Reader : Supported



• Subject-verb agreement: The subject of a sentence must agree with the verb in number and person. For example, "The boy walks to school" is correct, while "The boy walk to school" is incorrect.

- Verb tense: The verb tense must be consistent throughout a sentence. For example, "I went to the store yesterday" is correct, while "I go to the store yesterday" is incorrect.
- Pronoun agreement: A pronoun must agree with its antecedent in number, gender, and person. For example, "The boy gave his book to the girl" is correct, while "The boy gave his book to she" is incorrect.
- Adjectives and adverbs: Adjectives describe nouns, while adverbs describe verbs, adjectives, or other adverbs. For example, "The red car is fast" is correct, while "The red car is quickly" is incorrect.
- Apostrophes: Apostrophes are used to indicate possession or to form contractions. For example, "The boy's book" is correct, while "The boy book" is incorrect.
- Commas: Commas are used to separate items in a list, to set off
 introductory clauses, and to indicate pauses in speech. For example, "I
 like apples, oranges, and bananas" is correct, while "I like apples
 oranges and bananas" is incorrect.
- Semicolons: Semicolons are used to separate two independent clauses that are closely related. For example, "I went to the store; I bought some milk" is correct, while "I went to the store, I bought some milk" is incorrect.
- Colons: Colons are used to introduce a list, a quotation, or an explanation. For example, "The following items are required: a pen, a pencil, and a notebook" is correct, while "The following items are required a pen, a pencil, and a notebook" is incorrect.
- Quotation marks: Quotation marks are used to enclose direct speech or quotations. For example, "He said, 'I'm going to the store" is correct,


while "He said I'm going to the store" is incorrect.

Tips to Avoid Common Errors

Here are some tips to help you avoid common errors in English writing:

- Read widely: Reading well-written English prose will help you absorb the correct grammar and usage.
- Use a grammar checker: A grammar checker can help you identify and correct grammatical errors.
- Ask for feedback: Ask a friend, teacher, or colleague to review your writing and provide feedback.
- Practice, practice: The more you write, the better you will become at avoiding errors.


Avoiding common errors in English is essential for clear and effective communication. By following the tips in this article, you can improve your writing skills and write with confidence.



When Bad Grammar Happens to Good People: How to Avoid Common Errors in English by Ann Batko


★★★★★ 4.4 out of 5
Language : English
File size : 742 KB
Text-to-Speech : Enabled
Enhanced typesetting: Enabled
Print length : 256 pages
Lending : Enabled
Screen Reader : Supported





Five Unique Eating Plans to Shatter Your Weight Loss Plateau and Unleash Your Potential

Weight loss journeys can be a rollercoaster of progress and setbacks. The initial excitement and motivation often fade as plateaus arise, leaving you feeling stuck and...



Sonata No. 1 for Flute and Piano: A Journey Through Musical Mastery

In the vast repertoire of classical music, Franz Danzi's Sonata No. 1 for Flute and Piano stands as a beacon of virtuosity and...